nmaINLA R package: Fitting network meta-analysis models using INLA

Burak Kürsad Günhan

Summary

The default choice for fitting Bayesian NMA models is Markov Chain Monte Carlo (MCMC) methods. As an alternative to MCMC, INLA which is an approximate Bayesian inference method can also be used to fit such models. INLA methodology is implemented as an R (R Core Team, 2016) package INLA. Our package nmaINLA is a purpose-built front end of the INLA. While INLA offers full Bayesian inference for the large set of latent Gaussian models using integrated nested Laplace approximations, nmaINLA extracts the features needed for many NMA models and presents them in an intuitive way. The purpose of this vignette is to demonstrate you how to use nmaINLA. For the explanations and model descriptions, we refer to Sauter and Held (2015) and Günhan et al..

1 Installation

Firstly, R-INLA package should be installed. We recommend the testing version of R-INLA. It can be downloaded from INLA website (http://www.r-inla.org/). Or it can be installed (and loaded) with following commands:

The development version of nmaINLA is on GitHub (https://github.com/gunhanb/nmaINLA). One way to install nmaINLA is using devtools (Wickham and Chang, 2016) R package as follows.

```
install.packages("devtools")
library(devtools)
install_github("gunhanb/nmaINLA")
```

2 Fitting Consistency and Jackson models

Here, we use the Smoking application which is a widely used NMA dataset (see ?Smokdat).

```
library(nmaINLA)
data("Smokdat", package = "nmaINLA")
head(Smokdat)
##
     r1
        r2 r3
                n1
                     n2 n3 t1 t2 t3 na des
## 1 9
         23 10 140
                    140 138
                                 3
                                    4
                                       3
                              1
                                            1
                     85 170
## 2 11
                                    4
                                       3
                                           2
        12 29
                78
                              2
                                 3
## 3 75 363 NA 731 714
                                           3
                        1 1 3 NA
                                       2
```

##	4	2	9	NA	106	205	1	1	3	NA	2	3
##	5	58	237	NA	549	1561	1	1	3	NA	2	3
##	6	0	9	NA	33	48	1	1	3	NA	2	3

As one can notice, the form of dataset is one-study-per-row format. This format is widely used and convenient for BUGS models. The only different covariate is **des** which is the vector of *designs*. That variable is only needed to fit Jackson model and should be added by "hand" to the dataset. Then, this dataset should be converted to one-arm-per-row format, and some indicator variables should be added as well. This can be done using **create_INLA_dat** function:

head(SmokdatINLA)

##		study	treatment	responders	sampleSize	na	baseline	mu	d12	d13	d14	g	het	inc	
##	1	1	1	9	140	3	1	1	0	0	0	NA	NA	NA	
##	2	1	3	23	140	3	1	1	0	1	0	1	1	1	
##	З	1	4	10	138	3	1	1	0	0	1	2	1	1	
##	4	2	2	11	78	3	2	2	0	0	0	NA	NA	NA	
##	5	2	3	12	85	3	2	2	-1	1	0	1	2	2	
##	6	2	4	29	170	3	2	2	-1	0	1	2	2	2	

Figure 1 (a network plot) can be created using **plot_nma**:

plot_nma(s.id = study, t.id = treatment, data = SmokdatINLA)

nma_inla is the main fitting function of this package. It is actually a wrapper for inla function
from R-INLA. Since Smoking dataset has binomial endpoints, the consistency model can be fitted by
specifying likelihood = "binomial" as follows:

Note that only Normal prior is available for priors of fixed effects of the model (including baseline risks and basic parameters). A simple summary of the fitted model is given by **print** option:

##	Network meta-analysis using INLA								
##	Relative treatment effects								
##	mean sd	0.025quant	0.5quant	0.975 quant					
##	d12 0.492 0.399	-0.281	0.486	1.300					
##	d13 0.840 0.237	0.393	0.833	1.330					
##	d14 1.099 0.434	0.270	1.089	1.988					
##	Heterogeneity stdev								
##	mean 0.025quant 0.5quant 0.975quant								
##	0.838 0.546 0.814 1.267								

For post-processing, R-INLA functions can be used. A plot for the marginal posterior density of basic parameter $(d_{1,2})$ can be plotted using **inla.smarginal** R-INLA function (see Figure 2A).

```
d12.inla <- inla.smarginal(marginal = fit.consistency$marginals.fixed$d12)
plot(d12.inla, type = "l", xlab = expression(paste(d[12])), ylab = " ")</pre>
```

R-INLA internally uses precisions (on logarithmic scale) for the posterior marginals of hyperparameters (corresponds to τ for a Consistency model). To obtain variances instead of logarithm of precisions of heterogeneity, transformation of the hyperparameter is needed. Transformation and plotting can be done as follows (see Figure 2B):

```
log.prec.het <- fit.consistency$internal.marginals.hyperpar$`Log precision for het`
tau2.inla <- inla.tmarginal(function(x) 1/exp(x), log.prec.het, n = 20000)
plot(tau2.inla, type = "1", xlab = expression(paste(tau)), ylab = " ")</pre>
```

Finally, the Jackson model can be fitted by specifying type = 'jackson':

3 Fitting NMA-regression models

Here we use the Stroke dataset which is originally analyzed in Batson et al. (2016) (see ?Strokedat). There are four different covariates available. We only use age covariate to fit a NMA-regression model. Firstly, we delete the study in which age covariate information is not available. Then, centered covariate information can be given by covariate = 'age' as follows:

Then, a Consistency NMA-regression model can be fitted by specifying mreg = TRUE:

Feedback and comments on nmaINLA are always welcome. Bug reports can be sent to https://github.com/gunhanb/nmaINLA/issues.

4 R version and packages used to generate this document

R version: R version 4.4.2 (2024-10-31)

Base packages: stats, graphics, grDevices, utils, datasets, methods, base Other packages: INLA, sp, Matrix, nmaINLA, knitr Versions of other packages (respectively): 24.6.27, 2.1.4, 1.7.1, 1.0.0, 1.49 This document was generated on November 14, 2024 at 05:14.

References

- BATSON, S., SUTTON, A. and ABRAMS, K. (2016). Exploratory network meta regression analysis of stroke prevention in atrial fibrillation fails to identify any interactions with treatment effect. *PLoS One* **11** e0161864.
- GÜNHAN, B. K., FRIEDE, T. and HELD, L. (????). A design-by-treatment interaction model for network meta-analysis and meta-regression with integrated nested laplace approximations. *Research Synthesis Methods* n/a-n/aJrsm.1285. URL http://dx.doi.org/10.1002/jrsm.1285
- R CORE TEAM (2016). R: A Language and Environment for Statistical Computing. R Foundation for Statistical Computing, Vienna, Austria. URL https://www.R-project.org/
- SAUTER, R. and HELD, L. (2015). Network meta-analysis with integrated nested Laplace approximations. *Biometrical Journal* 57 1038-1050. URL http://dx.doi.org/10.1002/bimj.201400163
- WICKHAM, H. and CHANG, W. (2016). *devtools: Tools to Make Developing R Packages Easier*. R package version 1.12.0.9000. URL https://github.com/hadley/devtools

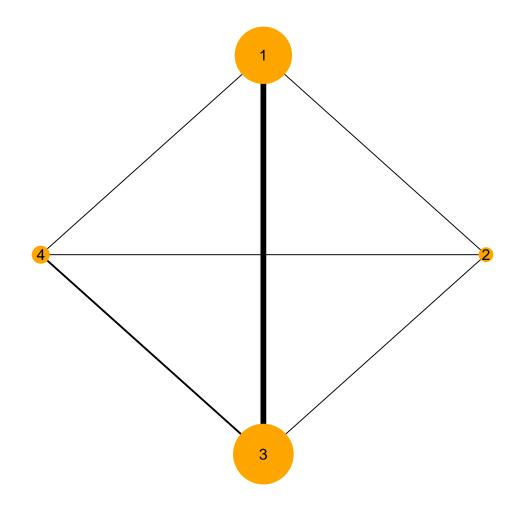
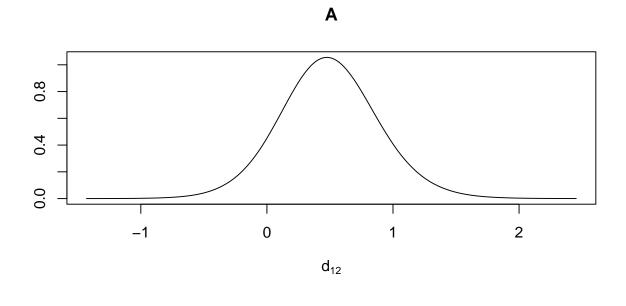


Figure 1: Network of trials of Smoking cessation.



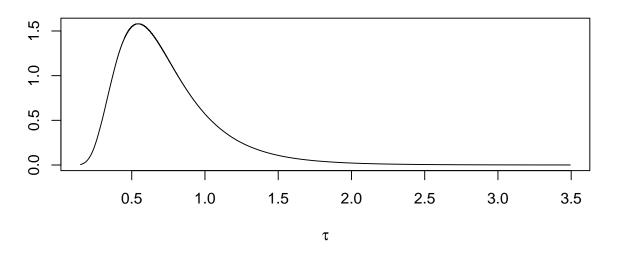


Figure 2: Plot for the marginal posterior density of $d_{1,2}$ and τ^2 .